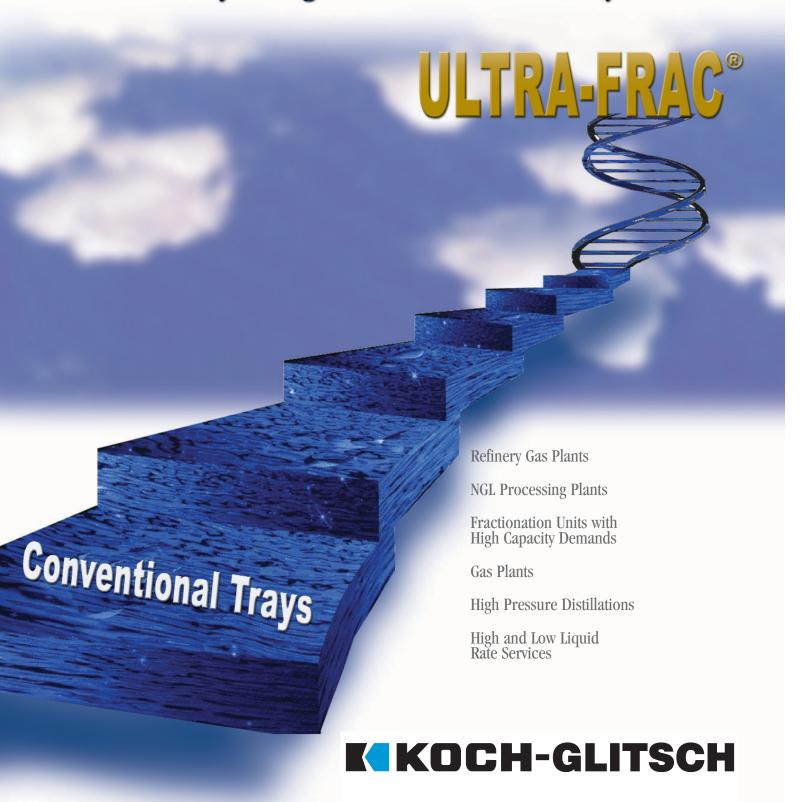
ULTRA-FRAC® Technology

" The Tray that goes where no other tray can!"



Expand your Capacity--Not your Vessel

Capacity Data

efore the introduction of ULTRA-FRAC® trays, appreciable capacity increases in light hydrocarbon services could be achieved only through new column construction. With ULTRA-FRAC, existing columns can be retrofitted, resulting in significant capacity increases without the major capital expenditures and space requirements of building new columns.

ULTRA-FRAC is the ultimate tray, outperforming all other trays -- not only those in the KGI arsenal -- but also all other crossflow and counter flow trays. One-for-one change-outs of existing trays are possible for many services. ULTRA-FRAC is the next logical step on the stairway to increased capacity in existing vessels.

WHY IS ULTRA-FRAC BETTER?

Superior Liquid Handling

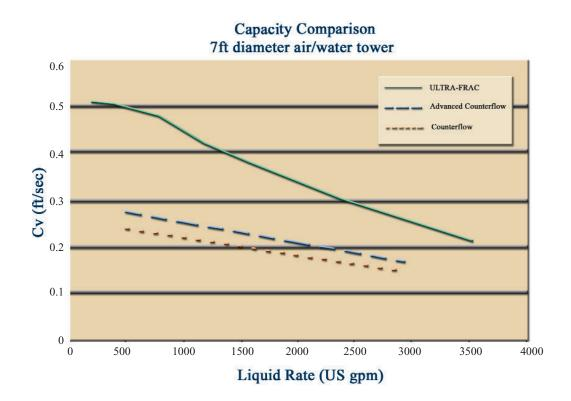
The unique operating principle of ULTRA-FRAC provides phenomenal capacity advantages above all other trays as illustrated in the graph below.

Superior Vapor Handling

ULTRA-FRAC functions as a deentrainer. Significantly higher vapor rates can be achieved without degrading efficiency. In fact, up to two times the vapor rate at a given liquid rate.

Foam Suppression

Recent laboratory results demonstrated that, at low to medium liquid rates, ULTRA-FRAC exhibits foam-suppression abilities.



Call Koch-Glitsch, ULTRA-FRAC® can save your vessel!


In Search of the Holy Grail

Efficiency Data

perating data is critical for validation of the capacity and efficiency of new products. Koch Hydrocarbon Company owns and operates a large natural-gas-liquids plant at Medford, Oklahoma. The 5-ft diameter Depropanizer tower was revamped in 1992 with ULTRA-FRAC® trays. This tower has recently been upgraded to a *Test and Demonstration* unit with Research capabilities.

The Depropanizer is capable of running in both production and R&D modes. The tower is equipped with new feed and reflux nozzles, ΔP cells, temperature RTDs and sample collection nozzles for precise matching of simulation results with operating data. Highly accurate Micro Motion mass flow meters on each of the feed, distillate, bottoms and hot oil streams, allow the heat and material balance closures that are so necessary for accurate tray and packing efficiency calculations. Additionally, these same meters facilitate the precise determination of flood points.

The empirical O'Connell correlation can be used to predict overall column efficiencies (Eoc)



for ULTRA-FRAC trays. With this *Test and Demonstration* unit, we can confidently predict ULTRA-FRAC efficiencies.

Eoc =	$0.492(\alpha\mu_{\rm I})$	$)^{-0.245}$
-------	----------------------------	--------------

Service	Relative Volatility	Liquid Viscosity, cp	Predicted Efficiency, %	Field Observed Efficiency, %
Demethanizer	4.03	0.040	77	
Deethanizer	2.33	0.054	82	85
Depropanizer	2.14	0.066	79	78-82
Debutanizer	2.23	0.113	69	75-85
Deisobutanizer	1.42	0.110	78	
C2 Splitter	1.39	0.057	91	
C3 Splitter	1.14	0.077	89	

Warning: Cocurrent flow tray design requires expertise and experience. Trust no other large or small distillation equipment vendor.

ULTRA-FRAC® High Capacity Trays Increase Tower Handling Capacity by More Than 50% Case Study

An 8 / 11.5-foot diameter deethanizer was revamped with ULTRA-FRAC high capacity trays to debottleneck a fractionation train in an NGL plant and to reduce the butane losses in the overhead ethane/propane (E/P) product. The proposed feed rate increase and processing changes threatened to push the existing trays beyond their hydraulic limit. Installation of ULTRA-FRAC trays provided the capability to

handle the internal liquid and vapor traffic in the column. The butane content of the E/P product was significantly lowered. ULTRA-FRAC trays also provided additional capacity to further increase the feed rate to the deethanizer. As a result, the deethanizer is no longer the constraint in the fractionation train and the NGL plant has set new production records.

	Prior to Revamp	Post Revamp
Diameter, ft	8.0 / 11.5	8.0 / 11.5
Tray Type	Valve	ULTRA-FRAC
Tray Spacing, inch	24	24
Column OVHD Pressure, psig	415	466
% Tray Efficiency	95	85
Butane in E/P Product, mol %	0.4	0.02
R/D	1.2	2.0
Feed Rate, %	100	135
Internal Traffic, %	100	>150

Koch-Glitsch Corporate Offices

Koch-Glitsch IP	(Worldwide Headquarters)
NOCH-OHISCH, LI	i vvonavnac i icadada i icisi

4111 East 37th Street North Wichita, KS 67220 - United States tel: (316) 828-5110 fax: (316) 828-7985

Koch-Glitsch Italia S.r.l. (Europe)

Viale Giulio Cesare 29 24124 Bergamo – Italy tel: +39 035 2273.411 fax: +39 035 2273.400

Koch-Glitsch Korea, Ltd (Asia)

 17-8, 8F, Dongsung Bldg.
 Seoul 150-874 – Korea
 tel: +82-2-3276-7500
 fax: +82-2-3276-7590

Koch-Glitsch (A division of Koch Chemical Technology Group India Pvt. Ltd)

Corporate Park II, 10th Floor Sion-Trombay Road

Chembur, Mumbai 400 071 – India

tel: +91 22 6771 7171

fax: +91 22 6771 7161

For a complete list of our offices and facilities, visit us on the Web at www.koch-glitsch.com.

Emergency Numbers

US: 1-888-KOCH-911 **Europe**: +44-1782-744561, +39-06-928-911, or your local Koch-Glitsch office. **Asia Pacific**: Your local Koch-Glitsch office

Trademarks: KOCH-GLITSCH, "K" KOCH-GLITSCH, and ULTRA-FRAC are registered trademarks of Koch-Glitsch, LP and are registered in the US and various other countries worldwide.

Legal Notice: The information contained in this bulletin is believed to be accurate and reliable but is not to be construed as implying warranty or guarantee of performance.

